Impact of FEC Overhead on Scalable Video Streaming

Seong-ryong Kang and Dmitri Loguinov* Department of Computer Science Texas A&M University, College Station, TX 77843

{skang, dmitri}@cs.tamu.edu

ABSTRACT

Forward-error correction (FEC) is used in many streaming applications for protecting multimedia data over lossy network paths. However, studies in the literature [1, 3, 4] report conflicting results on the benefits of FEC. To address this uncertainty, we study the performance of FEC-based streaming and provide additional insight into how FEC overhead rate affects the performance of scalable video streaming under dynamically changing network packet loss. Through analytical investigation, we derive the relationship between packet loss, FEC overhead, and utility of received video, and propose a simple control mechanism that adjusts the amount of FEC based on packet loss information. We find that our FEC control allows the application to maintain high end-user utility and achieve better quality of video at the receiver.

Categories and Subject Descriptors: C.2.2 [Communication Networks]: Network Protocols

General Terms: Algorithms, Performance, Theory

Keywords: Forward Error Correction, Video Streaming

1. INTRODUCTION

Internet streaming is becoming increasingly important in the Internet. However, since multimedia data are highly sensitive to delay and packet loss on network paths, streaming applications usually require special mechanisms that can overcome packet loss without utilizing retransmission. As an effort for providing such an environment, many studies consider forward-error correction (FEC) for recovering lost data segments [2, 7, 10].

FEC schemes require application servers to send extra information along with the original data. With proper amount of redundant data included in the transmitted packets, FEC can mitigate the impact of packet loss on the quality of

NOSSDAV'05, June 12–14, 2005, Stevenson, Washington, USA.

Copyright 2005 ACM 1-58113-987-X/05/0006 ...\$5.00.

video, thus improving the performance of streaming over best-effort networks. However, selection of FEC overhead becomes a fairly complicated task if network path dynamics change over time, which often reduces the performance gain of FEC in practical network environments [2].

Although FEC appears beneficial, studies in the literature report conflicting results on the effect of FEC. Some of them (e.g., [1, 5]) show that FEC provides little benefit to applications due to the extra overhead, while others (e.g., [3, 4]) find FEC to be promising for multimedia applications. To tackle this uncertainty in the benefits of FEC and ultimately improve the quality of video delivered over the Internet, this paper analyzes the performance of scalable FEC-based streaming in terms of end-user utility (see below) and derives expressions for the penalty inflicted on FEC-protected video under Markov and renewal patterns of packet loss.

We assume a scalable (FGS-like) enhancement layer¹ and define end-user utility U as the fraction of received data that is useful for decoding:

$$U = \frac{M}{T},\tag{1}$$

where M is the average number of bytes/packets used in decoding a frame and T is the average amount of data per frame successfully delivered to the receiver.

Assuming that R is the streaming rate of the application and F is the rate of FEC packets, we use model (1) to understand how the FEC overhead $\psi = F/(R+F)$, $(0 < \psi < 1)$, affects the utility of received video. We show that U exhibits percolation and converges to 0, 0.5, or $(1-\psi)/(1-p)$ depending on the value of ψ as the streaming rate R approaches infinity.

Driven by the importance of selecting the proper FEC overhead, we subsequently explore a simple control mechanism that adjusts the amount of overhead based on packet loss information fed back to application servers by their receivers. We find that such adaptive control allows the application to maintain high utility ($U \approx 1$), thus improving the quality of video.

The rest of paper is organized as follows. Section 2 discusses related work. Section 3 studies the impact of packet loss on FEC-based streaming and Section 4 describes the proposed mechanism for adjusting the amount of FEC. Section 5 evaluates the proposed adaptive FEC overhead control method and Section 6 concludes the paper.

^{*}Supported by NSF grants CCR-0306246, ANI-0312461, CNS-0434940.

Permission to make digital or hard copies of all or part of this work for personal or classroom use is granted without fee provided that copies are not made or distributed for profit or commercial advantage and that copies bear this notice and the full citation on the first page. To copy otherwise, to republish, to post on servers or to redistribute to lists, requires prior specific permission and/or a fee.

¹The lower sections of the enhancement layer are more important than the higher sections because their loss renders all dependent data in higher sections virtually useless.

2. RELATED WORK

Many studies investigate the performance of FEC; however, the results on the effectiveness of FEC generally vary and often depend on rate adjustment mechanisms that are used for including FEC overhead. We next discuss some of the studies in favor and against FEC.

Altman *et al.* [1] study simple media-specific FEC for audio transmission and show that it provides little improvement to the quality of audio under any amount of FEC. This work uses media-specific FEC that is less effective in recovering lost packets than media-independent FEC [7]. Biersack *et al.* [2] evaluate the effect of FEC for different traffic scenarios in an ATM network. This study measures the reduction of loss rate for each source and reports that the performance gain of FEC quickly diminishes when all traffic sources employ FEC and the number of sources increases.

Additional studies attempt to maximize the effect of FEC by choosing the proper amount of overhead and avoiding unlimited rate increase by keeping the combined rate R + Fequal to some constant S. Bolot *et al.* [3] present a mediaspecific method for adjusting FEC overhead under certain constraints on the total sending rate S. This work achieves close to optimal audio-specific subjective quality. Frossard *et al.* [4] propose a method that selects rates R and F using the distortion perceived by end-users. The method is fairly complex since it involves solving recurrence equations, which does not scale to large FEC block sizes.

Note that none of the above studies uses a mechanism that can select the proper amount of overhead dynamically, or offers an explanation of how FEC overhead affects the performance of video applications for a given packet loss rate.

3. IMPACT OF FEC ON SCALABLE VIDEO

In this section, we investigate the performance of FECbased video streaming considering two loss patterns: Markov and renewal-based. Note that many studies (e.g., [11]) show that the pattern of Internet packet loss can be captured by Markov models. Thus, we examine the characteristics of packet loss assuming that the loss process is a two-state Markov chain. Following the Markov analysis, we briefly study a more general distribution of packet loss that models network congestion as an alternating ON/OFF process and allows heavy-tailed burst lengths.

Since our main interest in FEC is how its overhead affects the utility of received video, we examine a generic mediaindependent FEC scheme based on (N, k) block codes (such as parity or Reed-Solomon codes), where N is the total number of packets in an FEC block and k is the number of redundant FEC packets in the block. Thus, the actual number of video data packets in each block is H = N - k and the FEC overhead rate (i.e., fraction of FEC packets) ψ is k/N. Recall that under (N, k) block coding, all data packets H are recovered if the number of lost packets in a block is no more than the number of FEC packets k. However, if the channel loses more than k packets, then none of the lost packets can be recovered by the receiver [7].

3.1 Markov Packet Loss

We study the effect of packet drops on video quality using the example of MPEG-4 FGS (Fine Granular Scalability) [8]

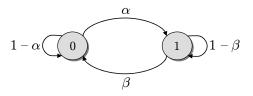


Figure 1: Two-state Markov chain.

(similar results apply to non-FGS layered coding^2). In what follows below, we employ the Markov packet-loss model for FGS sequences, derive the expected amount of *useful* data recovered from each frame, and define the effectiveness of FGS packet transmissions over a lossy channel. Note that in our analysis, we only examine the enhancement layer and assume that the base layer is fully protected.

Assume that long-term network packet loss is given by p and the loss process can be modeled by a two-state discrete Markov chain shown in Fig. 1, where states 0 and 1 represent no-packet loss and packet loss, respectively. In the figure, α is the probability that the next packet is lost given that the previous one has arrived and β is the probability that the next packet is received given that the previous one has been lost. In the stationary state, probabilities π_0 and π_1 to find the process in each of its two states are given by:

$$\pi_0 = \frac{\beta}{\alpha + \beta}, \quad \pi_1 = p = \frac{\alpha}{\alpha + \beta}.$$
(2)

We assume fixed FGS frame size H and address the question: what is the expected amount of useful packets that the receiver can decode from each frame under p-percent random loss? To answer this question, we denote by Z_j the number of consecutively received packets in a frame j and compute its expectation $E[Z_j]$, which plays an important role in determining the utility of received video. An extension to include variable frame sizes is straight-forward and it is omitted due to space constraints.

To derive $E[Z_j]$, we define L be the number of packets lost in a block and $\overline{Q} = E[Z_j|L > k]$ be the expected number of useful video packets recovered from the front of an FEC block when L is greater than the number of FEC packets k in the block. Then, we have the following preliminary result.

LEMMA 1. Assuming a two-state Markov packet loss in (2) and L > k, the expected number of useful video packets recovered per frame is:

$$\bar{Q} = E[Z_j | L > k] = \frac{1-p}{\alpha} \left(1 - (1-\alpha)^H \right).$$
 (3)

PROOF. Assume that D_j is the random distance in packets from the beginning of frame j before the first packet-loss event. Then, all D_j are geometric random variables with respect to each frame j and have integer values in the range $[1, \infty)$.

Note that if the loss process is in state 1 at the beginning of the *j*-th frame, then the amount of recovered data in the frame is $Z_j = 0$. However, if the loss process is in state 0, then the recovered amount depends on the value of

 $^{^2}$ Note that motion-compensated FGS and non-scalable video compression schemes suffer even more degradations during packet loss and are not modeled in this work. However, the expected amount of improvement from FEC in such schemes is even higher than that in FGS.

 D_j . Further note that when $D_j \leq H$, the decoder recovers exactly D_j packets from the frame. Otherwise, all H packets are recovered.

Thus, conditioning on the fact that the loss process is in state 0, we can write:

$$\bar{Q} = \pi_0 \left(\sum_{i=1}^{H} if_i + \sum_{i=H+1}^{\infty} Hf_i \right),$$
 (4)

where $f_i = P(D_j = i) = (1 - \alpha)^{i-1} \alpha$ is the geometric PMF of D_j . Then, (4) becomes:

$$\bar{Q} = \pi_0 \left(\alpha \sum_{i=1}^H i(1-\alpha)^{i-1} + H \sum_{i=H+1}^\infty \alpha (1-\alpha)^{i-1} \right)$$
(5)
= $\pi_0 \left(\alpha \sum_{i=1}^H i(1-\alpha)^{i-1} + H \left(1 - \alpha \sum_{i=1}^H (1-\alpha)^{i-1} \right) \right).$

Substituting $\pi_0 = \beta/(\alpha + \beta) = 1 - p$ and expanding summations in (5), we get (3). \Box

Next, denote by $P(L \leq k)$ the probability that the number of lost packets in an FEC block is smaller than or equal to the number of redundant packets in the block.

THEOREM 1. Assuming two-state Markov packet loss with average loss probability p, the expected number of useful packets recovered per FEC block of size N is:

$$E[Z_j] = \sum_{i=0}^k P(N,i)H \qquad (6)$$

+ $\left(\sum_{i=k+1}^N P(N,i)\right) \left(\frac{1-p}{\alpha} \left(1-(1-\alpha)^H\right)\right),$

where P(N,i) is the probability of losing exactly *i* packets out of N transmitted packets.

PROOF. Conditioning on the probability of packet loss in each FEC block, we can write:

$$E[Z_j] = P(L \le k)H + P(L > k)\overline{Q}.$$
(7)

Substituting \bar{Q} in (3) into (7), and re-writing $P(L \leq k) = \sum_{i=0}^{k} P(N,i)$ and $P(L > k) = \sum_{i=k+1}^{N} P(N,i)$, we get (6). \Box

Note that by conditioning on the last state of the loss process, we can write the probability P(N, i) as:

$$P(N,i) = P(N,i \mid 0) + P(N,i \mid 1),$$
(8)

where $P(N, i \mid j)$, j = 0 or 1, represents the probability of losing *i* packets from *N* transmitted packets given that the loss process is in state *j* at the end of the block. Further note that $P(N, i \mid 0)$ and $P(N, i \mid 1)$ can be written as recursive equations:

$$P(N+1, i \mid 0) = P(N, i \mid 0)(1-\alpha) + P(N, i \mid 1)\beta, \quad (9)$$

$$P(N+1, i \mid 1) = P(N, i-1 \mid 1)(1-\beta) + P(N, i-1 \mid 0)\alpha.$$
(10)

To verify model (6), we simulate the Markov loss process with average packet loss p = 0.1 and transition probability $\alpha = 0.08$ ($\beta = \alpha(1-p)/p$). We send 200-byte packets with the total sending rate $S = N \times 200 \times 8$ b/s and drop packets using the Markov chain in Fig. 1. Then, we examine the

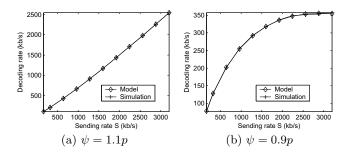


Figure 2: Simulation results of the expected decoding rate \tilde{R} and comparison with the decoding rate predicted by model (6) for p = 0.1 and two different FEC overhead rate ψ .

video frame in each block and compute expected decoding rate \tilde{R} using the number of useful packets Z_j in the frame. We illustrate \tilde{R} for two different FEC overhead rate ψ in Fig. 2. To compute P(N, i), we apply closed-form models of (9) and (10) using an expansion from [12]. As the figure shows, the model matches simulation results very well. Note, however, that the behavior of \tilde{R} changes for different ψ . For example, for $\psi = 1.1p$, \tilde{R} is approximately linear to sending rate S. When we use lower overhead $\psi = 0.9p$, the expected decoding rate \tilde{R} saturates at 360 kb/s as S increases as shown in Fig. 2(b). Hence, it appears that the amount of overhead in FEC-based streaming plays a significant role in determining video quality at the receiver.

We next derive the utility U of received video and explain how FEC overhead affects the quality of video.

3.2 Utility

Re-writing (1), we get $U = E[Z_j]/(N(1-p))$, i.e.,

$$U = \frac{\sum_{i=0}^{k} P(N,i)H}{N(1-p)} + \frac{\sum_{i=k+1}^{N} P(N,i)}{N\alpha} \left(1 - (1-\alpha)^{H}\right). \quad (11)$$

In order to closely examine the impact of FEC overhead on the utility U for given packet loss p, we define the overhead rate ψ as a linear function of packet loss: $\psi = \eta p$ (where η is a constant) and focus on asymptotic behavior of U as video rate becomes large (i.e., $H \to \infty$). For mathematical tractability, we reduce the Markov loss model to the Bernoulli loss (i.e., $\alpha = p$) and compute the utility of received video U.

THEOREM 2. Assuming Bernoulli packet loss in an FEC block of size N, average loss probability p, and FEC overhead rate $\psi = \eta p$, $(0 < \psi < 1)$, the utility of received video for each FEC block converges to the following as $H \to \infty$:

$$\lim_{H \to \infty} U = \begin{cases} 0 & 0 < \eta < 1\\ 0.5 & \eta = 1\\ \frac{1-\psi}{1-p} & 1 < \eta < 1/p \end{cases}$$
(12)

PROOF. Note that for Bernoulli packet loss within the block, the probability $P(L \leq k)$ in (7) follows a binomial distribution B(N, p):

$$P(L \le k) = \sum_{i=0}^{k} {\binom{N}{i}} p^{i} (1-p)^{N-i}.$$
 (13)

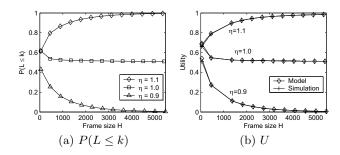


Figure 3: (a) Probability of losing up to k packets in an FEC block for different η . (b) Simulation results of U and model (12). For both figures, p = 0.1.

Recall that the binomial distribution B(N, p) can be approximated to the normal distribution $N(\mu, \sigma^2)$ if N is large, where $\mu = Np$ and $\sigma^2 = Np(1-p)$. Hence, (13) becomes:

$$P(L \le k) \approx \int_{-\infty}^{z} \phi(x) dx, \qquad (14)$$

where $z = (k - \mu)/\sigma$ and $\phi(x)$ is the PDF of the standard normal distribution. Using $\psi = \eta p$, re-write z as:

$$z = \frac{\eta N p - N p}{\sqrt{N p (1 - p)}} = \frac{(\eta - 1)\sqrt{(H + k)p}}{\sqrt{1 - p}}.$$
 (15)

Observe from (15) that as $H \to \infty$, $z \to -\infty$ if $\eta < 1$, $z \to \infty$ if $\eta > 1$, and z = 0 if $\eta = 1$. Thus, from (14), as $H \to \infty$, the probability $P(L \le k)$ converges to the following:

$$\lim_{H \to \infty} P(L \le k) = \begin{cases} 0 & 0 < \eta < 1\\ 0.5 & \eta = 1\\ 1 & 1 < \eta < 1/p \end{cases}$$
(16)

Next, by definition, the utility is:

$$U = \frac{E[Z_j]}{(H+k)(1-p)} = \frac{P(L \le k)H + P(L > k)Q}{(H+k)(1-p)}$$
(17)
= $\frac{HP(L \le k)}{(H+k)(1-p)} + \frac{1 - (1-p)^H}{(H+k)p} (1 - P(L \le k)).$

Re-arranging terms in (17) and using (16) and $k = \psi N = \psi H/(1-\psi)$, we get (12). \Box

To illustrate the convergence of $P(L \leq k)$ for different values of η , we plot $P(L \leq k)$ for varying frame size H in an FEC block and p = 0.1 in Fig. 3(a), which verifies (16). We also plot simulation results of U for different η and compares them with model (12) in Fig. 3(b). Note that model (12) matches simulation results as shown in Fig. 3(b) and Uindeed converges to 0, 0.5 or $(1 - \psi)/(1 - p) = 0.97$ as the streaming rate becomes large.

Note that the asymptotic characteristics of achieved utility in (12) is valid for the Markov loss case as we demonstrate in Fig. 4(a), in which we plot simulation results of the utility and compare them with utility model (12) for three different values of η . As the figure shows, the convergence of Ufollows a trend similar to that in the Bernoulli case although the rates of their convergence are not identical. This implies

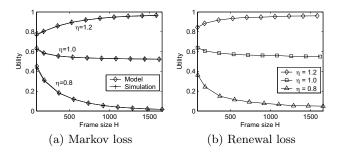


Figure 4: Simulation results of U for Markov loss $(\alpha = 0.08, \beta = 0.72)$ and renewal loss with different η . For both figures, p = 0.1.

that the amount of overhead used in FEC has a significant impact on the quality of received video.

3.3 Renewal Packet Loss

In this section, we study the quality of FEC-based video under ON/OFF pattern of packet loss, where all packets are lost during each ON period and all packets are delivered during each OFF period. Assume that the packet loss process V(t) goes through ON/OFF periods. Then, we can write:

$$V(t) = \begin{cases} 1 & \text{ON at time } t \\ 0 & \text{OFF at time } t \end{cases}$$
(18)

Suppose that the duration of the *i*-th ON period is given by a random variable X_i and the duration of the *i*-th OFF period is given by Y_i (X_i and Y_i may be drawn from different distributions). Assume that X_i and Y_i are independent of each other and sets { X_i } and { Y_i } consist of *i.i.d* random variables drawn from a Pareto distribution (heavytailed ON durations model real packet losses in the Internet buffers [6]). Then, the process V(t) is an alternating renewal process, where each renewal cycle is $W_j = X_j + Y_j$ and the *n*-th renewal occurs at time epoch $T_n = \sum_{j=1}^n W_j$. Next, notice that long-term network packet loss p is the fraction of time that the process is in the ON state, which allows us to write $p = P(V(t) = 1) = E[X_i]/(E[X_i] + E[Y_i])$.

Define L(t) as the number of lost packets in an FEC block of size N under the ON/OFF model, where $L(t) = \int_{t}^{t+N} V(u) du$. Then, we can write an equation similar to (7) discussed in Section 3.1 and model the amount of useful data recovered from the FEC block as:

$$E[Z_j] = P(L(t) \le k)H + P(L(t) > k)E[Z_j|L(t) > k],$$
(19)

where k is the number of FEC packets in a block. Unfortunately, computing probability $P(L(t) \leq k)$ under an ON/OFF renewal process (where ON/OFF durations are Pareto distributed) appears to be impossible in closed form even though many studies (e.g., [9]) have attempted to compute it in the last 50 years. Hence, we do not pursue this direction further and show instead the impact of packet drops and FEC overhead on the received video using simulations without offering a closed-form model.

For simulations, we generate over two million random values for ON and OFF durations, where each of X_i and Y_i are *i.i.d.* Pareto random variables. We use $E[X_i] = 1/(1-p)$ and $E[Y_i] = E[X_i](1-p)/p$ so as to keep the average loss equal to p and plot the simulation results of U for different

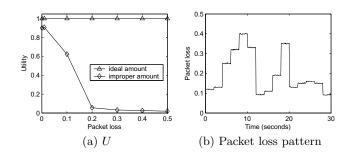


Figure 5: (a) Simulation results of U for different packet loss p under improper amount of FEC overhead and comparison with the utility for the ideal case. (b) Packet loss pattern.

values of η and p = 0.1 in Fig. 4(b). As the figure shows, U again exhibits a percolation point around $\eta = 1$ (i.e., $\psi = p$). For example, if η is larger than 1, then U converges to $(1 - \psi)/(1 - p)$ as $H \to \infty$; however, if $\eta = 1$, the convergent value drops to 0.5; and further drops to 0 when $\eta < 1$. Note that the asymptotic result shown in Fig. 4(b) follows the same trend observed in the Markov loss case, which also confirms the importance of choosing the proper amount of overhead for achieving high quality of video.

3.4 Discussion

As discussed in preceding subsections, the effectiveness of FEC depends on how the server uses redundant packets based on packet-loss dynamics of network paths. Thus, nonadaptive FEC schemes that use a fixed amount of overhead encounter significant quality degradation if packet loss fluctuates as often observed in the Internet. We illustrate one such example that uses improper amount of FEC overhead and show how U deteriorates when the amount of overhead is not sufficient for a given packet loss p using the Markov loss simulation. For this example, we use block size N = 100and fixed overhead k = 10 (i.e., 10% of the block size). We plot simulation results of utility U for varying packet loss pin Fig. 5(a). As the figure shows, U sharply decreases as packet loss p becomes larger than overhead rate ψ . We also plot the utility U for the ideal case in which optimal amount of overhead resulting in the maximum utility (i.e., U = 1) is used.

Notice that even in adaptive FEC, the proper selection of ψ is critical for providing high utility. Recall that our model (12) discussed in Section 3.2 offers additional insight into understanding the relationship between ψ and the utility U under various packet loss rates. Now the question we have is how to select the proper amount of overhead that satisfies an application's target utility under changing packet loss. We address this issue in the next section.

4. ADAPTIVE FEC CONTROL

In a practical network environment (such as the Internet), packet loss is not constant and changes dynamically depending on cross traffic, link quality, routing updates, etc. Hence, streaming servers must often adjust the amount of FEC overhead according to changing packet loss to maintain high end-user utility.

To avoid filling the network paths with unnecessary FEC

packets and remain friendly to other applications in the Internet, a streaming server must comply with sending rate Sthat is derived by its congestion control algorithm. Given S, the streaming server determine FEC rate F and video source rate R such that S = R + F. Recall that to achieve high end-user utility, overhead rate ψ must be slightly higher than packet loss p as discussed in Section 3.2.

Considering the relationship between packet loss p and overhead rate ψ , we next investigate a simple proportional controller that adjusts ψ based on the measured packet loss:

$$\psi_i(n) = \psi_i(n - D_i) + \tau \left(\eta p_i(n - D_i) - \psi_i(n - D_i)\right), \quad (20)$$

where index *i* represents flow number, $p_i(n)$ is the measured average packet loss in the FGS layer for flow *i* during interval n, τ is the controller's gain parameter, and D_i is the roundtrip delay for flow *i*.

Note that, in general, the measurement of $p_i(n)$ is coupled with congestion control and should be provided by its feedback loop. Next notice that the controller (20) is stable under arbitrary (heterogeneous) delays if the following is satisfied.

LEMMA 2. Controller (20) is stable iff $0 < \tau < 2$.

PROOF. Taking the z-transform of (20), we obtain the characteristic equation $1 - (1 - \tau)z^{-D_i} = 0$. Thus, the system has a single pole $z = 1 - \tau^{1/D_i}$. For the control system to be stable, it is sufficient and necessary that the absolute value of z be less than 1 (i.e., |z| < 1). Solving this inequality, we obtain $0 < \tau < 2$. \Box

Next, assume that packet loss p(n) converges to some stationary point p^* . Then, it is easy to see that in the stationary state, the overhead rate becomes $\psi^* = \eta p^*$. Now, the task for achieving high utility becomes a matter of selecting proper values of constant η for different values of packet loss p. To tackle this problem, we examine the relationship between η and p to maintain a certain target utility U_T . Suppose U_T is at least 0.5 (i.e., $\eta > 1$). Then, from (12), we get the following condition to achieve the target utility:

$$\eta \le (1 - U_T)/p + U_T,\tag{21}$$

which indicates that η is inverse proportional to packet loss p for given U_T . Hence, in practice, controller (20)-(21) can effectively adjust overhead rate such that the achieved utility is at least U_T even in networks of dynamically changing p.

5. EVALUATION

In this section, we present simulation results of our adaptive FEC-based scheme including the properties of U and video quality. In this simulation, one video frame (40,000 bytes without including the base layer) consists of 200 packets, 200 bytes each (these numbers are derived from MPEG-4 coded CIF Foreman). We start our investigation with the behavior of achieved utility U.

5.1 **Properties of Achieved Utility**

To illustrate the adaptivity of the controller (20)-(21), we simulate a streaming session with a hypothetical packet loss pattern shown in Fig. 5(b). The evolution of packet loss p(n) in Fig. 5(b) is obtained using Markov chain in (2), which changes states with transition probability α and β in Fig. 6(a). For this simulation, we use FEC block size

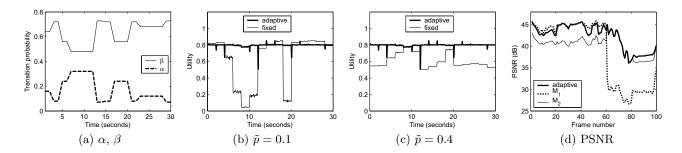


Figure 6: (a) Transition probability α and β . (b)-(c) Evolution of U achieved by adaptive FEC overhead controller (20) and comparison with utilities obtained in two different scenarios that use fixed amounts of overhead driven by predetermined \tilde{p} . (d) PSNR of CIF Foreman reconstructed with different FEC overhead control.

N = 100, target utility $U_T = 0.8$, and round-trip delay RTT = 100 ms. We consider two different fixed-overhead schemes (we call them M_1 and M_2 hereafter) to compare with our adaptive method. To derive the fixed amount of overhead, M_1 and M_2 use the lower ($\tilde{p} = 0.1$) and upper bounds ($\tilde{p} = 0.4$) on packet loss in Fig. 5(b), respectively.

We plot the achieved utility of FEC-protected video in Figs. 6(b) and 6(c). As the figures show, our adaptive controller (20)-(21) maintains the target utility U_T very well along the entire streaming session except the transition points where current packet loss p(n) is different from that one RTT before. For example, when packet loss jumps from 0.14 to 0.25 at time t = 4 seconds, U deviates from U_T since ψ becomes too small to keep the target utility; however, when the new loss information (i.e., p = 0.25) becomes available at the server in the next RTT (i.e., t = 4.1 seconds), the controller brings back the proper FEC rate ψ for maintaining U_T under the updated packet loss. Also observe in the figure that fixed-overhead schemes M_1 and M_2 cannot maintain high utility as p(n) varies even though M_2 sends more FEC than our scheme.

5.2 **PSNR Quality**

In this section, we compare the adaptive method with the fixed FEC scheme using PSNR quality curves. Through simulation, we obtain packet loss statistics of each MPEG-4 FGS frame and then apply them to the Foreman video sequence offline. We enhance each base-layer frame using consecutively received FGS packets and plot PSNR quality curves accordingly. Note that for this comparison, we protected the entire base layer in all cases and allow random loss only in the FGS layer. Further note that the rate of the base layer is 128 kb/s and frame rate is 10 frames per second.

Observe that M_1 suffers significant quality degradation when U drops after frame 60 (i.e., 6 seconds) as shown in Fig. 6(d). Similarly, M_2 also exhibits low video quality during the first 6 seconds due to ψ being too large. Compared to the two cases M_1 and M_2 , our adaptive method provides higher quality of video as illustrated in Fig. 6(d). For instance, the adaptive method offers as much as 2.5 dB higher PSNR than M_2 during the duration of the first 60 frames and outperforms M_1 by almost 10 dB for the duration of the last 40 frames.

6. CONCLUSION

This paper studied the effect of random packet loss on scalable video traffic in best-effort networks with FEC-protection and proposed an adaptive FEC overhead control mechanism that can provide a high quality of video to end-users. We also examined several stochastic loss models for streaming video and conclusively established that proper control of FEC overhead can significantly improve the utility of received video over lossy channels.

7. REFERENCES

- E. Altman, C. Barakat, and V. Ramos, "Queuing Analysis of Simple FEC Schemes for IP Telephony," *IEEE INFOCOM*, 2001.
- [2] E. Biersack, "Performance Evaluation of Forward Error Correction in ATM Networks," ACM SIGCOMM, 1992.
- [3] J. Bolot, S. Fosse-Parisis, and D. Towsley, "Adaptive FEC-Based Error Control for Internet Telephony," *IEEE INFOCOM*, 1999.
- [4] P. Frossard and O. Verscheure, "Joint Source/FEC Rate Selection for Qualtiy-Optimal MPEG-2 Video Delivery," *IEEE Trans. on Image Processing*, vol. 10, no. 12, December 2001.
- [5] D. Li and D. Cheriton, "Evaluating the Utility of FEC with Reliable Multicast," *IEEE ICNP*, 1999.
- [6] D. Loguinov and H. Radha, "End-to-End Internet Video Traffic Dynamics: Statistical Study and Analysis," *IEEE INFOCOM*, 2002.
- [7] C. Perkins, O. Hodson, and V. Hardman, "A Survey of Packet Loss Recovery Techniques for Streaming Audio," *IEEE Network*, vol. 12, pp 40-48, September 1998.
- [8] H. Radha, M. Schaar, and Y. Chen, "The MPEG-4 Fine-Grained Scalable Video Coding Method for Multimedia Streaming Over IP," *IEEE Trans. on Multimedia*, vol. 3, no. 1, March 2001.
- [9] Suyono and J. Weide, "A Method for Computing Total Downtime Distributions in Repairable Systems," *Journal* of Applied Probability, vol. 40, no. 3, pp 643-653, 2003.
- [10] H. Wu, M. Claypool, and R. Kinicki, "A Model for MPEG with Forward Error Correction and TCP-Friendly Bandwidth," ACM NOSSDAV, 2003.
- [11] M. Yajnik, S. Moon, J. Kurose, and D. Townsley, "Measurement and Modelling of the Temporal Dependence in Packet Loss," *IEEE INFOCOM*, 1999.
- [12] H. Yousefizadeh and H. Jafarkhani, "Statistical Guarantee of QoS in Communication Networks with Temporally Correlated Loss," *IEEE GLOBECOM*, 2003.